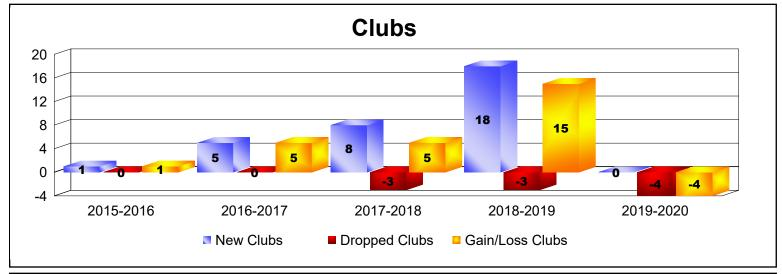
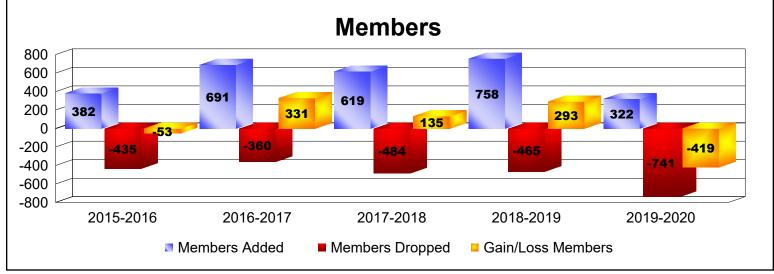
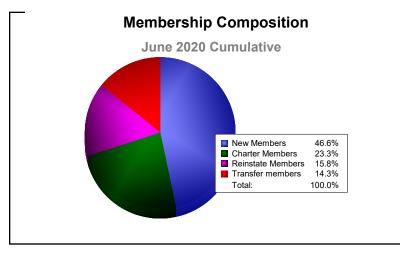
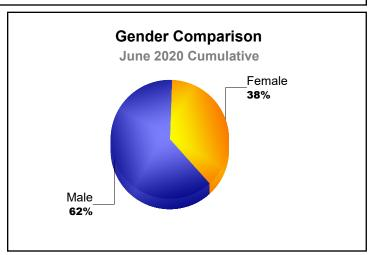
District 320 B As of June 2020 Cumulative

Year	New Clubs	Dropped Clubs	Gain/ Loss Clubs	New Members	Charter Members	Reinstate Members	Transfer Members	Total Member Added	Total Members Dropped	Gain/ Loss Members
2015-2016	1	0	1	246	92	43	1	382	-435	-53
2016-2017	5	0	5	483	171	19	18	691	-360	331
2017-2018	8	-3	5	401	199	11	8	619	-484	135
2018-2019	18	-3	15	260	422	67	9	758	-465	293
2019-2020	0	-4	-4	150	75	51	46	322	-741	-419
Average	6	-2	4	308	192	38	16	554	-497	57









MBR0065 Page 1 of 1 7/7/2020 3:46:30AM